Online Booking Instructions:

1) Press Book Online on our website <u>www.mountdenniswhc.com</u>

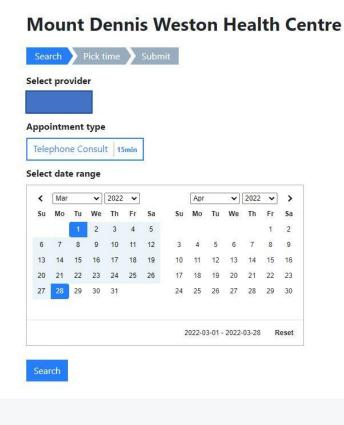


2) Select your Physician from the list

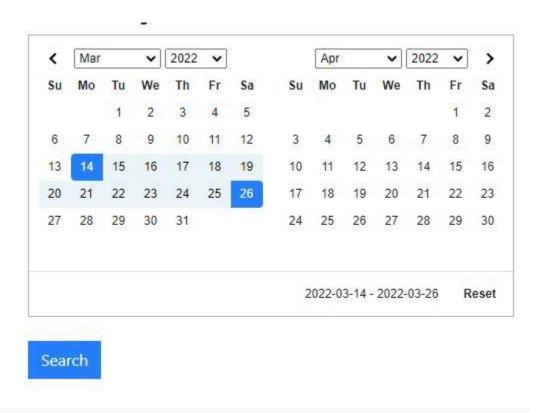
Mount Dennis Weston Health Centre



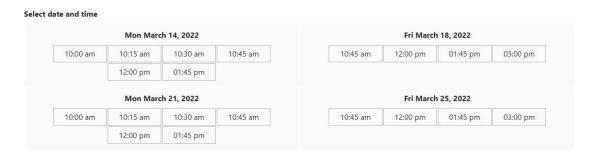
3) You should now see a calendar to select dates you would like to make your appointment.



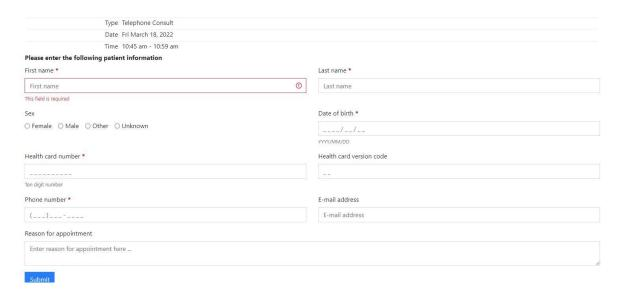
4) We recommend selecting at least 2-week time-frame (in our example we selected March 14th- 26th). You will have to click your start date (March 14th) and end date (March 26th). Click Search



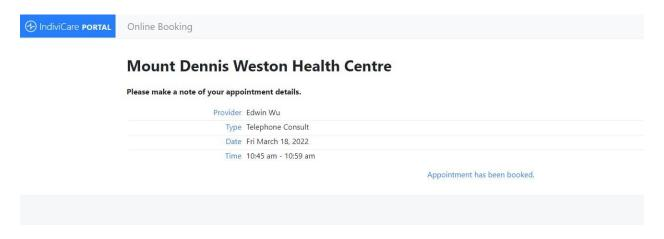
5) Select the Date and Time you wish to make your appointment



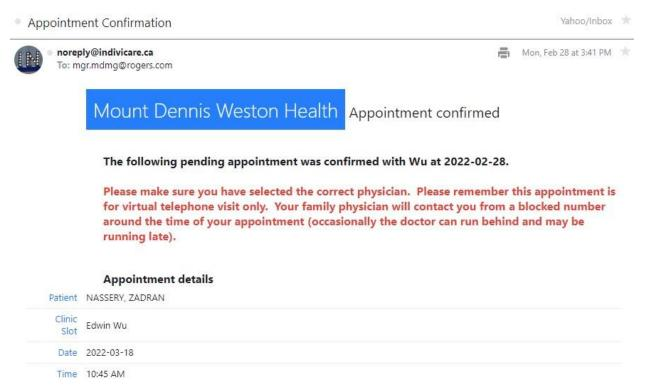
6) Enter your information as stated in your health card. Please provide e-mail so we can send you an appointment confirmation. We also ask that you put your phone you wish to be called on the Reason for Appointment. Press Submit.



7) Your appointment is successfully booked. If you do not get anything (or a blank screen) after you press the submit button, please call our office to verify online appointment was made. We have had issues where patients don't receive a confirmation and book multiple times in different time slots.



8) You should also receive an e-mail confirmation after you have made your appointment.



Reminder that all Online Appointments are for Telephone/Virtual Visits Only (for now)